WWW.INFOLINE.SPB.RU WWW.ADVIS.RU WWW.INFORETAIL.RU

INDUSTRY REVIEW

Russian consumer market and FMCG retail chains rating

Demo-version

June 2016

- Retail business statistics in Russia and regions
- Retail indicators in Russia
- Review of retail market of Russia in June 2016
- Rating of FMCG retailers by stores number, selling space in June 2016, net sales in 2013-2015

Агентство INFOLine занимается разработкой и реализацией информационных и аналитических продуктов, консультированием и поддержкой деловых форумов и мероприятий в сфере строительства и инвестиций, ритейла и потребительского рынка, топливно-энергетического комплекса, транспорта, машиностроения и др. На постоянной основе мы оказываем поддержку более 3000 компаний России и мира. В соответствии с правилами ассоциации ESOMAR все продукты агентства INFOLine сертифицируются по общеевропейским стандартам.





INFOLine

Content of the industry review "Russian consumer market and FMCG retail chains rating"	
About Russian consumer market and FMCG retail chains rating	
Rating of FMCG retail chains of Russia	
TOP 150 FMCG chains performance Rating of FMCG retail chains by number of stores Rating of FMCG retail chains by selling space Rating of FMCG retail chains by net sales	9 11
Section I. Retail trends and development in Russia	21
Macroeconomic retail indicators Main indicators of retail development Government regulation of retailing Structure of retail turnover by the category of products Structure of retail turnover by the category of retailer Regional structure of retail turnover Food market inflation Consumer incomes and expenditures Consumer expectations and confidence index	24 26 34 37 40 42 44
Section II. Key events for FMCG retail in Russia	50
On Prolongation of Counter-Sanctions Restricting Food Product Supplies from the EU, the USA and Some Oth Countries Mutual relations with Turkey Roskachestvo activities IA INFOLine activities	50 50 51 53
Magnit, PJSC / Magnit, Magnit Semeiniy, Magnit Cosmetic	
Magnit, PJSC / Magnit, Magnit Semeiniy, Magnit Cosmetic chains Magnit, PJSC / Magnit Cosmetic X5 Retail Group N.V. V." (TH Perekrestok, CJSC) / Pyaterochka, Perekrestok, Karusel, Kopeika and Perekrest	55 63 ok
Express, Perekrestok Hyper X5 Retail Group N. V. /Pyaterochka	
X5 Retail Group N.V. V." (TH Perekrestok, CJSC) / Perekrestok	79
X5 Retail Group N. V." (Express-Retail, LLC) / Perekrestok Express, Citymag, Kopeika X5 Retail Group N.V. V." (TH Perekrestok, CJSC) / Karusel, Perekrestok Hyper	84 85
Auchan Retail Russia / Auchan, Auchan-City, Nasha Radug, Kazhdy Den, Atac and V shage ot Vas Auchan LLC / Auchan, Auchan-City, Nasha Raduga, Kazhdy Den. Auchan, LLC / Nasha Raduga Atac, LLC / Atac, V shage ot Vas	89 89 95
Metro Group / METRO, METRO Punct, real,	97 97
GC DIXY (DIXY Group, PC) / DIXY retail chain, Megamart, Minimart, Viktoria-kvartal, Deshevo, Victoria, Ca GK DIXY (DIXY Group, PC) / DIXY, Megamart, Minimart DIXY GC (Victoriya Baltiya, LLC) / Victoria, Kvartal, Deshevo	<i>ash102</i> 102
Lenta, LLC / Lenta Cash&Carry	109
O'KEY, LLC / O'KEY Fresh Market LLC / DA! chain	
Sedmoi Kontinent, JSC / Sedmoi Kontinent, NASH	
About INFOLine IA products	124

About Russian consumer market and FMCG retail chains rating

The industry review contains structured information about Russian retail market in the accounting period (June 2016), operational, financial and investment activity, as well as rating of major FMCG retail chains in Russia.

Objective: analysis of trends in retailing and in the consumer market, structured description, comparative analysis, monitoring of investments and organic growth dynamics, ranking of operational and financial indicators of more than 200 major FMCG chains in Russia.

Key market figures: the retail market capacity in Russia in 2015 exceeded RUB 27.5 tn (inclusive of VAT). The food products sales reached RUB 13.4 tn (inclusive of VAT). 700 described FMCG retail chains (including specialized ones and stores at gas filling stations), account for 50% of food retail turnover in Russia. The share of 10 FMCG largest retail chains comes to more than 24% of food retail.

Relevancy: as was forecasted by INFOLine's specialists, in 2015 the consumer market shifted to a new development paradigm. In 2015, retail turnover in the RF, in physical terms, decreased by 10%, food products sales (including beverages) and tobacco – by 9.2%. In 2016 retail turnover dynamics, in physical terms, will remain negative. However, due to food products prices growth the market capacity will continue to grow in rouble terms.

Research use: benchmarking, analysis of competitors and partners, marketing and strategic planning, searching for customers and partners, preparation for negotiations with retail chains.

Time framework: Dynamics from 2007 (market capacity and dynamics). Operational and financial indicators of largest FMCG chains from 2011. Results of 2014-2015. Forecast for 2016 (retail market capacity and dynamics, consumer incomes, strategy and plans of the largest FMCG chains).

Research preferences: Monthly analysis and structured description of the consumer market. Most important events in food retail, including governmental regulation (new legislative acts and initiatives). Monthly monitoring of more than 200 largest FMCG chains (corporative events, operational, financial and investment activity).

Research methods and data sources

- Monthly expert polling and interviews of more than 200 Russian retail FMCG chains
- Questionnaire survey of more than 100 FMCG retail chains, monitoring and analysis of Operational and financial results of more than <u>700 FMCG Retail Chains</u>
- Monitoring in commercial real estate market, including <u>1800 Shopping Centres in 30 Largest</u> <u>Cities</u> base. Monitoring of investment projects and commercial real estate commissioning <u>"FMCG</u> <u>and DIY Shopping Centres and Hypermarkets in Moscow and Moscow Region, St. Petersburg</u> <u>and Leningrad region</u>. Comparative analysis <u>Shopping Centres Market in 27 Cities and Regions</u> <u>of the RF</u>
- Monitoring of over 2000 mass media. Exposure of key events on retail FMCG market since 2002 as part of <u>Industry News: Food Retail and FMCG Retail Chains of the RF</u>, <u>Industry News: Food</u> <u>Industry and Food Market of the RF</u> and <u>Industry News: Retail in th RF</u>.

Russian consumer market and FMCG retail chains rating consists of the following sections:

- Rating of FMCG retail chains of Russia. Operational results of 130 largest FMCG chains by formats: stores number and selling space dynamics (hypermarket, supermarket, discounter, convenience store). The most significant stores opening and closing. Ratings by number, selling space, revenue of TOP 50 FMCG chains in Russia (with over RUB 6 bn in revenue), selling space growth structure and dynamics by chains and formats.
- Section I. Retail trends and development in Russia. Macroeconomic retail: turnover and money supply dynamics, turnover forecast. Leading indicator of retail development. Governmental regulation of retail. Structure of retail turnover by businesses types. Regional structure of retail turnover. Food market inflation. Incomes and expenditures of population. Monetary policy. Consumer expectations and confidence of population
- Section II. Key events for FMCG retail in Russia. Important events for FMCG retailers in Russia. Expert assessment of the Russian market by INFOLine's specialists. Case operational and analytical information on vital questions.



Section III. Key events and plans of major FMCG chains. Current information on largest FMCG retail chains in Russia: strategy and plans, results and forecasts, investments, stores opening and closing, stores opening in 2015, new formats development, A&M, resignations and appointments, logistics, private label, interaction with consumers and suppliers, corporative events, top management and contact information.

The principle objective of the Rating of FMCG Retail Chains in Russia survey is to meet the demand for immediate, statistical and analytical information regarding the Russian retail market and FMCG chains for the above mentioned specialists. To be able to receive the forthcoming issues of the research, please, forward **your request** to INFOLine IA, E-mail: mail@advis.ru or by fax + 7 495 772 76 40 and +7 812 322 68 48 and **conclude a contract** for our information services.



Please, pay attention, that since 2016 year changes in the conditions of purchase of the monthly industry survey «Russian consumer market and FMCG retail chains rating»:

The cost of a one-time purchase of the industry survey: 20 000 RUB (without VAT)

The cost of subscription for 12 months: 90 000 RUB (without VAT)

If customer will issue the subscription up for at least 12 months, he will be given a **SPECIAL BONUS** Analytical note "Changes at the FMCG retail market due to entry into a force of the Federal Law № 273 dated 03.07.2016 "About the changes into the Federal Law "The basis of state regulation of the commercial activities in the Russian Federation" and into the Code of administrative Offences in Russian Federation."

Information about INFOLine agency

INFOLine information agency was established in 1999, its aim was to render information and advisory services to commercial organizations. The agency renders permanent information support to more than 1000 companies in Russia and world-wide. On daily basis INFOLine IA



monitors publications in more than 5 000 MSM and carries out analytical research according to 80 subjects of RF economy. Since 2003 INFOLine IA has been conducting various desk researches of the markets both on the customer's request and on the Agency's own initiative. When working on a market research, the Agency's analysts make extensive use of their unique data support and their years-long experience of operating various data flows.



The research reports and surveys of INFOLine IA are used in their activities by the **largest FMCG retailers** (X5 Retail Group, Magnit, Auchan, Metro Cash&Carry, Lenta, O'Key), **producers** (Procter&Gamble, Coca-Cola, Pepsi, SABMiller, Fazer, Mars), **distributors** (Megapolis GC), **financial** (Uralsib FC, MDM-Bank) and **service** companies (GC Servis-plus, Wincor-Nixdorf).

For additional information you are welcome to visit our sites at www.infoline.spb.ru and www.advis.ru

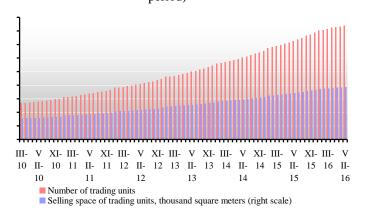
Rating of FMCG retail chains of Russia

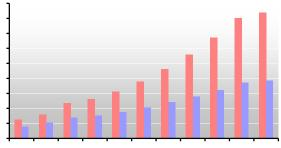
TOP 150 FMCG chains performance¹

TOP 150 FMCG chains in Russia

In **June 2016** the number of selling points of TOP-150 FMCG retailers (excluding X5 Retail Group, GK DIXY, Magnit) increased by * units, growth of the total selling space was about * thousand sq. m. In **January-June 2016** the number of selling points of TOP-150 FMCG retailers increased by * units, growth of the total selling space was about * thousand sq. m.

Picture 1. Dynamics of number of stores and their selling space of Picture 2. Dynamics of number of stores and their selling space of 150 largest retailers of Russia in 2010-2016 (at the beginning of the period) Picture 2. Dynamics of number of stores and their selling space of 150 largest retailers of Russia in 2006-2016 (to the end of the period)





2006 2007 2008 2009 2010 2011 2012 2013 2014 2015 Jun.16

Number of trading units

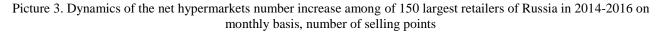
Selling space of trading units, thousand square meters (right scale)

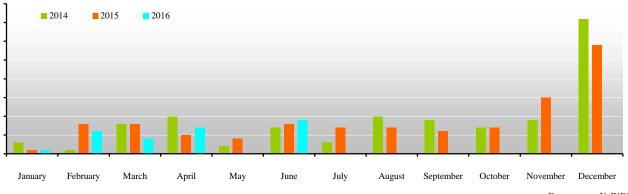
Data source: IA INFOLine

The total number of stores among TOP-150 FMCG retailers as of **01 July 2016** was *with total selling space of *million sq. m.

Hypermarket format²

In **June 2016** the number of hypermarkets among TOP 150 FMCG retailers FMCG increased by *, the selling space grew by *thousand sq. m. In **January-June 2016** the number of hypermarkets among TOP 150 FMCG retailers FMCG increased by *, the selling space grew by * thousand sq. m.





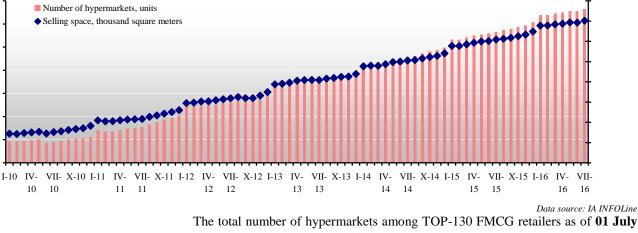
Data source: IA INFOLine

¹ Data was corrected according to the result November 2015. Hereinafter the data for X5 Retail Group, Magnit and DIXY is presented as it was available at the date of this survey's preparation: Magnit – May 2016, DIXY – May 2016, X5 Retail Group –March 2016. Drugstore chain "Magnet Cosmetic" is not included ² INFOLine-Analytics defines the hypermarket format as stores with more than 2.5 thousand sq. m. of selling space. Magnit Semeiniy is not included into the format, though Tander CJSC positions them as hypermarkets. We position them as supermarkets.



In **June 2016** the following hypermarkets was **opened** 3 Lenta hypermarkets in Stavropol, Orenburg region (Orsk), Moscow region (Novoivanovskoe), Magnit hypermarket in Saratov, Nasha Raduga hypermarket (Auchan Retail Russia) in Belgorod region (Stariy Oscol), O'KEY hypermarket in St. Petersburg, SPAR (TD Intertorg, LLC) in Petrozavodsk, Alleya (Komandor, GK) in Krasnoyarsk, Sambery (Nevada, GK) in Vladivostok.

Picture 4. Dynamics of number of hypermarkets and their floorspace of 150 largest retailers of Russia in 2010-2016



2016 was *, with total selling space of *million sq. m.

Research (full version) also includes the description of development of supermarket format, discounter³ format and convenience store format

Rating of FMCG retail chains by number of stores

INFOLine IA monthly collects information regarding stores number among more than 150 major FMCG retailers

Expansion dynamics by number of stores

Major retailers' stores number dynamics in 2015-2016 are presented in the table.

Table 1. Number	of stores of th	e largest FMCC	3 chains during	in 2015-2016

Legal name	Brand	Main formats		er of sto eriod's		Stores number dynamics during the period								
			2015	Jun.15	Jun.16	Jun	.15	Ju	n.16	Ja Jun			an n.16	
	Magnit hypermarket	Н	*	*	*	*	*	*	*	*	*	*	*	
	Magnit	D	*	*	*	*	*	*	*	*	*	*	*	
Magnit, PC (Tander, CLSC)) Magnit Semeiniy	Н	*	*	*	*	*	*	*	*	*	*	*	
	Magnit-Cosmetic	С	*	*	*	*	*	*	*	*	*	*	*	
	All formats	All formats	*	*	*	*	*	*	*	*	*	*	*	
	Karusel, Perekrestok Hyper	Н	*	*	*	*	*	*	*	*	*	*	*	
	Perekrestok	S	*	*	*	*	*	*	*	*	*	*	*	
X5 Datail Crown	Pyaterochka	D	*	*	*	*	*	*	*	*	*	*	*	
X5 Retail Group	Perekrestok Expres, Kopeika	С	*	*	*	*	*	*	*	*	*	*	*	
	Kopeyka, Kopeyka Super	C, S	*	*	*	*	*	*	*	*	*	*	*	
	All formats	All formats	*	*	*	*	*	*	*	*	*	*	*	
Auchan Retail Russia (Auchan, LLC)	Auchan, Auchan-City, Nasha Raduga, Kazhdy Den	H, C	*	*	*	*	*	*	*	*	*	*	*	
DIXY Ug, SC	DIXY Ug, SC Dixy, Megamart, Minimart, Kvarta Victoriya, Cash		*	*	*	*	*	*	*	*	*	*	*	
Lenta, LLC	Lenta	Н	*	*	*	*	*	*	*	*	*	*	*	
Metro Group (METRO Cash	METRO, METRO Punct					*	*							

³ As it has come to be generally accepted by the international retailers the format of discounter should meet the "one commodity - one demand" requirement. But it is important to emphasise that in Russia the discounter format doesn't exist. At the same time the specialists of INFOLine IA would like to distinguish two subformats of the convenience store format: soft discounters, the formats of the number of the largest Russian players, such as Pyaterochka, Diksi, Magnit, Monetka, Kopeika, Maria-Ra and others, and convenience stores.

.....

Legal name	Brand	Number Brand Main formats				Sto	res	s number dynamics during the period						
-			2015	Jun.15	Jun.16	Jun	.15	Ju	n.16	Jar Jun			n n.16	
and Carry LLC)	real,-	Н	*	*	*	*	*	*	*	*	*	*	*	
	All formats	All formats	*	*	*	*	*	*	*	*	*	*	*	
O'KEY LLC	O'KEY, O'KEY-Express	H, S	*	*	*	*	*	*	*	*	*	*	*	
Fresh Market, LLC	DA!	С	*	*	*	*	*	*	*	*	*	*	*	
O'KEY, GK	All formats	All formats	*	*	*	*	*	*	*	*	*	*	*	
SPS Holding	Krasnoe&Beloe	С	*	*	*	*	*	*	*	*	*	*	*	
Spar (all legal entities)	SPAR, SPAR Express, EUROSPAR, INTERSPAR	S, H, C	*	*	*	*	*	*	*	*	*	*	*	
Auchan Retail Russia (Atac, LLC)	Atac, V shage ot Vas	S, C	*	*	*	*	*	*	*	*	*	*	*	
Monetka, GK (Element - Trade, LLC)	Monetka, Monetka Super, Rayt	C, S, H	*	*	*	*	*	*	*	*	*	*	*	
Giperglobus, LLC	Globus	Н	*	*	*	*	*	*	*	*	*	*	*	
Maria-Ra GC	Maria-Ra	S, C	*	*	*	*	*	*	*	*	*	*	*	
Intertorg TH, LLC	Narodnaya 7Ya, Ideya, Norma, SPAR (franchising)	S, D, C	*	*	*	*	*	*	*	*	*	*	*	
Holiday GC	Holiday Classic, Holdi, Sibiriada, Kora, Palata, Turne, Holdi Plus, Chervonets	H, S, C	*	*	*	*	*	*	*	*	*	*	*	
Gorodskoy Supermarket, LLC	Azbuka Vkusa, AV Daily, AV Market	S, C	*	*	*	*	*	*	*	*	*	*	*	

Data source: INFOLine IA, according to the companies' data

Rating of FMCG retail chains by selling space

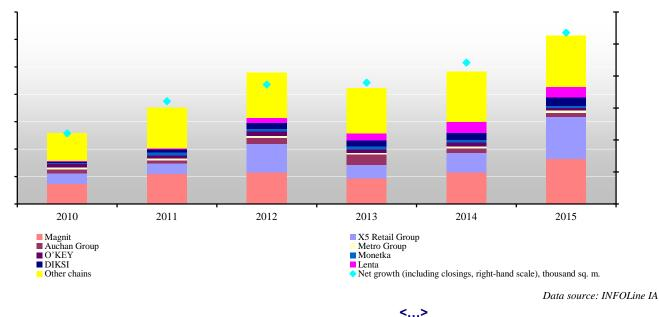
INFOLine IA monthly collects information about selling space dynamics for more than 150 major FMCG retailers of Russia.

Performance for 2011-2015 and forecast 2016

According to results of 2015 the increment of selling space among 150 major chains came to more than * thousand sq. m. (2014 -*thousand sq. m., in 2013 -*, in 2012 -*thousand sq. m., in 2011 -*thousand sq. m.) or *% (in 2014 -*%, in 2013 -*%, in 2012 -*%, in 2011 -*%). Therefore, as of 01 January 2016 the aggregate selling space of TOP 150 FMCG retail chains was more than * m sq. m.

<...>

Picture 5. 150 major retailers' selling space growth (exclusively of retailers with decreased space) in 2010-2015, thousand sq. m.



Selling space dynamics of major retailers

Selling space dynamics of major retailers in 2015-2016 are presented in the table.



Legal name	Brand	Main formats	floo	otal sellin rspace a riod's er	s of	Dyn	ami	cs of		egate period		spac	e for
2 ogur mino	2 mili		•	Jun.15		Jun	.15	Ju	n.16	Jaı Jun			
	Magnit hypermarket	Н	*	*	*	*	*	*	*	*	*	*	m n.16 * * * * * * * * * * * * * * * * * * *
-	Magnit	D	*	*	*	*	*	*	*	*	*	*	*
Magnit, PC (Tander, CLSC)	Magnit Semeiniy	Н	*	*	*	*	*	*	*	*	*	*	*
-	Magnit-Cosmetic	С	*	*	*	*	*	*	*	*	*	*	*
-	All formats	All formats	*	*	*	*	*	*	*	*	*	*	*
	Karusel, Perekrestok Hyper	Н	*	*	*	*	*	*	*	*	*	*	*
-	Perekrestok	S	*	*	*	*	*	*	*	*	*	*	*
NG D + 11 G	Pyaterochka	D	*	*	*	*	*	*	*	*	*	*	*
X5 Retail Group	Perekrestok Expres, Kopeika	С	*	*	*	*	*	*	*	*	*	*	*
-	Kopeyka, Kopeyka Super	C, S	*	*	*	*	*	*	*	*	*	*	*
-	All formats	All formats	*	*	*	*	*	*	*	*	*	*	*
Auchan Retail Russia (Auchan, LLC)	Auchan, Auchan-City, Nasha Raduga, Kazhdy Den	H, C	*	*	*	*	*	*	*	*	*	*	*
DIXY Ug, SC	Dixy, Megamart, Minimart, Kvartal, Victoriya, Cash	H, S, C	*	*	*	*	*	*	*	*	*	*	*
Lenta, LLC	Lenta	Н	*	*	*	*	*	*	*	*	*	*	*
	METRO, METRO Punct	Н	*	*	*	*	*	*	*	*	*		
Metro Group (METRO Cash-	real,-	Н	*	*	*	*	*	*	*	*	*	Jun.16 * * * * * * * * * * * * * * * * * * *	
and Carry LLC)	All formats	All formats	*	*	*	*	*	*	*	*	*	*	*
O'KEY LLC	O'KEY, O'KEY-Express	H, S	*	*	*	*	*	*	*	*	*	*	*
Fresh Market, LLC	DA!	C	*	*	*	*	*	*	*	*	*	*	*
O'KEY, GK	All formats	All formats	*	*	*	*	*	*	*	*	*	*	*
SPS Holding	Krasnoe&Beloe	С	*	*	*	*	*	*	*	*	*	*	*
Spar (all legal entities)	SPAR, SPAR Express, EUROSPAR, INTERSPAR	S, H, C	*	*	*	*	*	*	*	*	*	*	*
Auchan Retail Russia (Atac, LLC)	Atac, V shage ot Vas	S, C	*	*	*	*	*	*	*	*	*	*	*
Monetka, GK (Element - Trade, LLC)	Monetka, Monetka Super, Rayt	C, S, H	*	*	*	*	*	*	*	*	*	*	*
Giperglobus, LLC	Globus	Н	*	*	*	*	*	*	*	*	*	*	*
Maria-Ra GC	Maria-Ra	S, C	*	*	*	*	*	*	*	*	*	*	*
Intertorg TH, LLC	Narodnaya 7Ya, Ideya, Norma, SPAR (franchising)	S, D, C	*	*	*	*	*	*	*	*	*	*	*
Holiday GC	Holiday Classic, Holdi, Sibiriada, Kora, Palata, Turne, Holdi Plus, Chervonets	H, S, C	*	*	*	*	*	*	*	*	*	*	*
Gorodskoy Supermarket, LLC	Azbuka Vkusa, AV Daily, AV Market	S, C	*	*	*	*	*	*	*	*	*	*	*

Table 2. Total selling space of major FMCG chains of Russia in 2015-2016, thousand sq. m.

Rating of FMCG retail chains by net sales

Financial indicators of public companies, published as of May 2016 are presented in the in the table (negative indicators in brackets).

Table 3. Financial indicators (exclusive of VAT) of major FMCG chains during 2015-2016, bn RUB

	Tuble 5. Thia	iciai inai	cators	CACIUSI	01 111	i) 01 III.	1901 I WIC	Jo chams	uuring 20	15 2010	, on xo	D	
Legal name	Brand	Main formats ⁴	Revenue in Q1 2016	Q1 2016 vs Q1 2015, %	LfL in Q1 2016,%	Revenue in Apr 2016	Apr. 2016 vs Apr. 2015, %	Revenue in JanApr 2016	JanApr. 2016 vs JanApr. 2015, %	Revenue in May. 2016	May 2016 vs May 2015, %	Revenue in Jan May. 2016	JanMay 2016 vs JanMay 2015, %
	Magnit	D	*	*	*	*	*	*	*	*	*	*	*
Magnit, PC	Magnit Hypermarket	Н	*	*	*	*	*	*	*	*	*	*	*
(Tander, CLSC)	Magnit Semeiniy	Н	*	*	*	*	*	*	*	*	*	*	*
	Magnit-Cosmetic	С	*	*	*	*	*	*	*	*	*	*	*
	Total for company ⁵	D, H	*	*	*	*	*	*	*	*	*	*	*
	Pyaterochka	D	*	*	*	*	*	*	*	*	*	*	*
N5 Data 1 C	Perekrestok	S	*	*	*	*	*	*	*	*	*	*	*
X5 Retail Group	Karusel	Н	*	*	*	*	*	*	*	*	*	*	*
N.V. TH Perekrestok, CJSC	Perekrestok Express,	С	*	*	*	*	*	*	*	*	*	*	*
	Total for X5+ Kopeika ⁶	C, D, S, H	*	*	*	*	*	*	*	*	*	*	*
	Dixy	С	*	*	*	*	*	*	*	*	*	*	*
Dixy Group, JSC	Kvartal / Deshevo	С	*	*	*	*	*	*	*	*	*	*	*
	Victoria	S	*	*	*	*	*	*	*	*	*	*	*

 4 Legend: D - discounter, H - hypermarket, S - supermarket, C – convenience store

⁵ Retail revenue

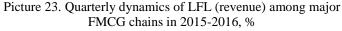
⁶ Company's retail revenue.

Industry review Russian consumer market and FMCG retail chains rating: June 2016

Legal name	Brand	Main formats ⁴	Revenue in Q1 2016	Q1 2016 vs Q1 2015, %	LfL in Q1 2016,%	Revenue in Apr 2016	Apr. 2016 vs Apr. 2015, %	Revenue in JanApr 2016	JanApr. 2016 vs JanApr. 2015, %	Revenue in May. 2016	May 2016 vs May 2015, %	Revenue in Jan May. 2016	JanMay 2016 vs JanMay 2015, %
	Cash	Н	*	*	*	*	*	*	*	*	*	*	*
	Megamart	Н	*	*	*	*	*	*	*	*	*	*	*
	Minimart	S	*	*	*	*	*	*	*	*	*	*	*
	Total for company ⁷	C, D, S, H	*	*	*	*	*	*	*	*	*	*	*
	Lenta	Н	*	*	*	*	*	*	*	*	*	*	*
Lenta, LLC		S	*	*	*	*	*	*	*	*	*	*	*
	_	S, H	*	*	*	*	*	*	*	*	*	*	*
O'KEY GK	O'KEY, O'KEY- Express	S, H	*	*	*	*	*	*	*	*	*	*	*
UKEIGK	DA!	D	*	*	*	*	*	*	*	*	*	*	*
	Total for company ⁸	D, S, H	*	*	*	*	*	*	*	* Da	*	* INFOI in	* e IA data

Data source: INFOLine IA data

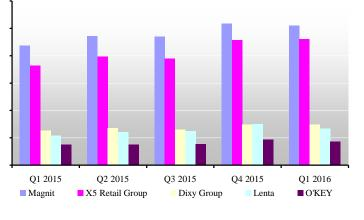




<...>



Picture22. Quarterly dynamics of retail revenue among major FMCG chains in 2015-2016, RUB bln



TOP 50 retailers' revenue dynamics in 2013-2015 are presented in the table.

Table 6. Net sales dynamics (excluding VAT) of the major FMCG chains in 2013-2015, bn RUB

Legal name	Brand	Main formats	a Data	2013	2014	2015
	Magnit hypermarket	Н		*	*	*
	Magnit	D	IFRS, 2015 -	*	*	*
Magnit, PC (Tander, CLSC)	Magnit Semeiniy	Н	management accounting	*	*	*
	Magnit-Cosmetic	С		*	*	*
	All formats	All formats	IFRS	*	*	*
	Karusel, Perekrestok Hyper	Н		*	*	*
	Perekrestok	S	IFRS, 2015 -	*	*	*
X5 Retail Group ⁹	Pyaterochka	D	management accounting	*	*	*
*	Perekrestok Expres, Kopeika	С		*	*	*
	All formats	All formats	IFRS	*	*	*
Auchan Retail Russia (Auchan, LLC)	Auchan, Auchan-City, Nasha Raduga	Н	management accounting, estimation	*	*	*
DIXY Ug, SC ¹⁰	Dixy, Megamart, Minimart, Kvartal, Victoriya, Cash	H, S, C	IFRS (retail sales), 2015 - management accounting	*	*	*
Lenta, LLC	Lenta	Н	management accounting, IFRS (common sales)	*	*	*
Metro Group (METRO Cash and Carry LLC)	METRO, METRO Punct, real,-	н	IFRS, RAS	*	*	*
O'KEY LLC	O'KEY, O'KEY-Express	H, S	IFRS (common sales)	*	*	*
SPS Holding	Krasnoe&Beloe	С	estimation	*	*	*

⁷ Company's retail revenue.

⁸ Retail revenue

⁹ In connection with information disclosure policy the company made available data for May 2015.

¹⁰ In connection with information disclosure policy the company made available data for May 2015.



Brand	Main formats	Data	2013	2014	2015
SPAR, SPAR Express, EUROSPAR, INTERSPAR	<i>S, H, C</i>	management accounting	*	*	*
Atac	S	RAS	*	*	*
Monetka, Monetka Super, Rayt	C, S, H	RAS, management accounting	*	*	*
Globus	Н	RAS, management accounting	*	*	*
Maria-Ra	S, C	management accounting	*	*	*
Narodnaya 7Ya, Ideya, Norma, SPAR (franchising)	S, D, C	RAS, management accounting, estimation	*	*	*
Holiday Classic, Holdi, Sibiriada, Kora, Palata, Turne, Holdi Plus, Chervonets	H, S, C	RAS, management accounting, estimation	*	*	*
Azbuka Vkusa, AV Daily, AV Market	S, C	IFRS, management accounting	*	*	*
	SPAR, SPAR Express, EUROSPAR, INTERSPAR Atac Monetka, Monetka Super, Rayt Globus Maria-Ra Narodnaya 7Ya, Ideya, Norma, SPAR (franchising) Holiday Classic, Holdi, Sibiriada, Kora, Palata, Turne, Holdi Plus, Chervonets	SPAR, SPAR Express, EUROSPAR, INTERSPARS, H, CAtacSAtacSMonetka, Monetka Super, RaytC, S, HGlobusHMaria-RaS, CNarodnaya 7Ya, Ideya, Norma, SPAR (franchising)S, D, CHoliday Classic, Holdi, Sibiriada, Kora, Palata, Turne, Holdi Plus, ChervonetsH, S, C	SPAR, SPAR Express, EUROSPAR, INTERSPAR S, H, C management accounting Atac S RAS Monetka, Monetka Super, Rayt C, S, H RAS, management accounting Globus H RAS, management accounting Maria-Ra S, C management accounting Narodnaya 7Ya, Ideya, Norma, SPAR (franchising) S, D, C RAS, management accounting Holiday Classic, Holdi, Sibiriada, Kora, Palata, Turne, Holdi Plus, Chervonets H, S, C RAS, management accounting, estimation Azbuka Vkusa, AV Daily, AV Market S, C IFRS, management	SPAR, SPAR Express, EUROSPAR, INTERSPAR S, H, C management accounting * Atac S RAS * Monetka, Monetka Super, Rayt C, S, H RAS, management accounting * Globus H RAS, management accounting * Maria-Ra S, C management accounting * Narodnaya 7Ya, Ideya, Norma, SPAR (franchising) S, D, C RAS, management accounting, estimation * Holiday Classic, Holdi, Sibiriada, Kora, Palata, Turne, Holdi Plus, Chervonets H, S, C RAS, management accounting, estimation * Azbuka Vkusa AV Daily AV Market S, C IFRS, management accounting, estimation *	SPAR, SPAR Express, EUROSPAR, INTERSPAR S, H, C management accounting * * Atac S RAS *

Data source: INFOLine IA data

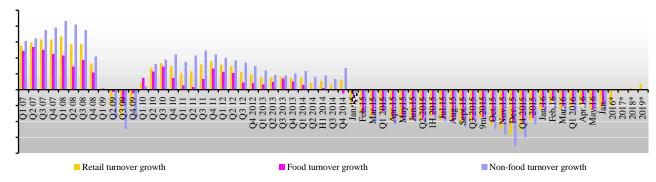
Full version also includes the description of the aggregated financial performance for 2015 and April 2016 for the largest chains with revenue of more than 10 billion rubles.

Section I. Retail trends and development in Russia

Macroeconomic retail indicators

In 2015, the retail turnover was *billion Rubles and declined by *% compared to 2014 in the merchandise mass (in 2014, a *% growth was noted). The foodstuffs retail turnover has declined by *% in 2015 vs. 2014. The non-food goods retail turnover went down by *% in 2015. <...>

Picture 62. Main consumer market indicators 2007-2016 and forecast till 2016-2019, % against the same period of previous year.

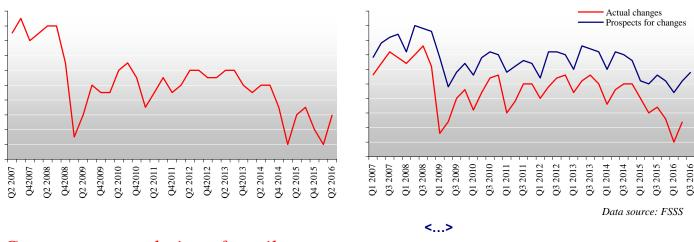


Data source: FSSS

Main indicators of retail development¹¹

Businessmen's evaluations of the factual and expected economic situation give evidence of a serious destabilization. As early as in Q3 2014 chief executives of 51 retail companies gave pessimistic forecasts. However, retail dynamics of recent years did not give grounds to expect such dramatic indicators' decline. The business climate degraded accordingly. According to FSSS (the Federal State Statistics Service), in Q4 2015 the business confidence index came to 0 pp, decreasing by 3 pp vs. Q3 2015 and decreasing by 3 pp. vs. Q4 2014. The evaluation of the overall economic situation, according to results of Q4 2015, is by 5 pp better than in the recessional Q1 2009. At that time the actual changes in economic situation evaluation came to -12 pp. In Q2 2016 came up to (-8) pp, increasing by 7 pp vs. Q1 2016.

Picture 28. Entrepreneur confidence index in Russia in 2007-2016 Picture 29. Assessment of economic situation in Russia in 2007-2016



Government regulation of retail

The Trade Act

On July 3, 2016, the President signed the <u>Federal Law No. 273-FZ dd. 07/03/2016</u> On Amendments to the Federal Law on the Fundamentals of State Regulation of Trade Activities in the Russian Federation and Amendments to the Code of Administrative Offenses. The Federal Law was passed by the State Duma on June 24, 2016, and was approved by the Council of the Federation on June 29, 2016. The document is to come into force in 10 days. Viktor Zvagelsky, Deputy Chairperson of the Committee for Economic Policy and Entrepreneurship, is one of those who have authored the document. He does admit the document was adopted "in a rush", so its impact will only be apparent later. "If we've done it wrong, the next convocation of the State Duma will have to correct our mistakes," he said. The Federal Law is aimed to improve the state regulation of trade activities as well as preventing unfair competition between economic agents involved in food sales. <...>

Research (full version) includes information on the key events in the government regulation of Russian retail market

¹¹ The index of entrepreneurial confidence in retail is calculated as the arithmetic mean value of evaluation balances for the level of storage stock (with the opposite sign), changes in economic situation during the current quarter as compared with the previous one and expected changes in economic situation during the coming quarter (in percentage points). The seasonal component in time series of the index is not excluded.

Balance of indicators changes estimations (actual turnover changes; actual employees number changes; stock reserves actual changes of product mix; selling prices; average margin level; actual changes of investments into business expansion, repair and modernization; prospective changes in storage space; actual changes in provision with own financial resources; profit), which is determined as difference between respondents' share with "positive" and "negative" assessments of changes in comparison with the previous quarter (%). The seasonal component in time series of the index is not excluded.

INFO*Line*

Structure of retail turnover by the category of products

<...>

In May 2016 the food sales share didn't changed vs. May 2015. <...>

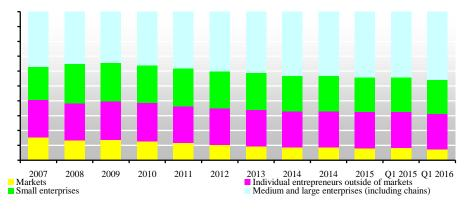
						-	-		$10-2016^{12}$	
Indicator	2010	2011	2012	2013	2014	2015	May.15	May.16	JanMay. 2015	JanMay. 2016
Retail turnover	*	*	*	*	*	*	*	*	*	*
Food	*	*	*	*	*	*	*	*	*	*
Non-food	*	*	*	*	*	*	*	*	*	*
Food share, %	*	*	*	*	*	*	*	*	*	*
Non-food share, %	*	*	*	*	*	*	*	*	*	*
										Data source:
							<>	•		

Research (full version) also includes sales dynamics of the major food and nonfood retailers

Structure of retail turnover by the category of retailer

The share of markets in the retail structure continued to decrease in Q1 2016 (1 pp vs. Q1 2015). The share of small enterprises is also decreasing – by *pp vs. Q1 2015 and of individual entrepreneurs increased by * pp vs. Q1 2015. The share of medium-size businesses increased by * pp vs. Q1 2015 and micro enterprises by *pp. The share of large businesses (largely, retail chains) increased by * pp vs. Q1 2015.

Picture 45. Retail turnover structure by business types in 2007-2016, %



Data source: FSSS

<...>

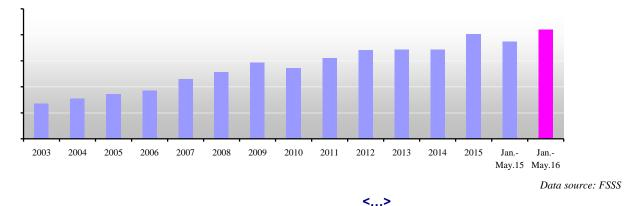
Research (full version) also contains information on structure of sales in the markets and at fairs, detailed information on unorganized trade: number of markets, trading places, market structure and the managing subjects and other.

¹² For comparison with 2009-2011 the turnover and food share in it are provided for 2002-2008, taking into account tobacco products.

Regional structure of retail turnover

Regional retail turnover structure in Russia is not uniform: *% of the turnover in January-May 2016 fell on 11 subjects (Moscow, Moscow region, St. Petersburg, Sverdlovsk region, Krasnodar territory, Samara region, Republics of Tatarstan and Bashkortostan, Tyumen region, Chelyabinsk and Rostov regions).

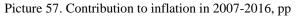


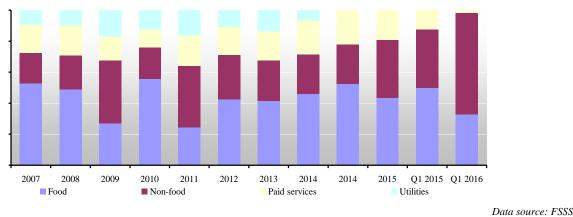


Food market inflation

<...>

In June 2016 the consumer prices index came to % (June 2015 – %), the food prices index – % (June 2015 – %), for non-food – to % (June 2015 – %), for services – % (June 2015 – %). **<...>**





Research (full version) also contains the information on dynamics of price changes for consumer products in Russia and 8 regions of Russia

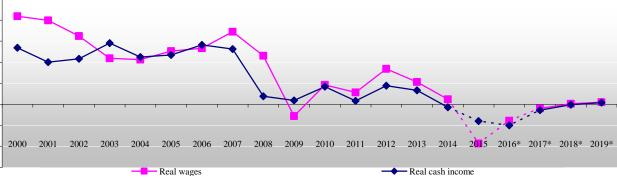
Consumer incomes and expenditures

In 2015 the population's real incomes growth happened to be negative and came to ***%**. The real wages decreased by ***%** vs. the growth by ***%** in 2014. On July 1, 2016, <u>the President of Russia signed No. 164-FZ</u> *On the Amendments to Article 1 of the Federal Law* <u>on Minimum Wages</u>. The amended law specifies that since July 1, 2016, the minimum wage will be *****thousand RUR, a ***%** increase. Its ratio to the projected subsistence value for working age population is ***%**. It is expected that *****billion RUR (***%** of the payroll) will have to be distributed among workers paid a minimum wage. Budgets of any levels will not



incur additional expenses related to minimum wage, as the wage of employees of state and municipal institutions can be increased by re-distributing the payroll (*trillion RUR in 2016).

Picture 60. Real salary and real income dynamics in 2000-2015, forecast for 2016-2019 (conservative forecast), %



Data source: FSSS

Thus, from 2017, real incomes and salaries will resume growth, though by the early 2020, they will be lower than in 2014 by % and %. The Ministry of Economic Development previously assumed that in the coming years pensions will be adjusted according to the target inflation of the Central Bank of Russia - by %, i.e., below the actual inflation, as in 2016.<...>

Consumer expectations and confidence index

The geopolitical tension continues. People fear possible negative consequences of sanctions and countersanctions. They suspend buying certain goods and services or limit their usage. This creates uncertainty of future. Households conventionally react to possibly approaching social and economic crisis. The model has been changed from consumption to saving. The consumer demand shrinks, retail turnover and paid services growth slows down. Obviously, sound consumer demand experiences the growth sources shortage. Slowing cash income growth is aggravated by increasing credit debt load and national currency devaluation.

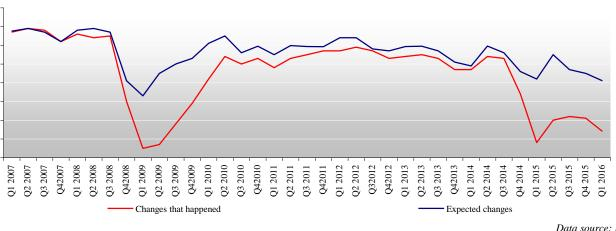
Picture 65. Consumer confidence index in Russia 2007-2016



Data source: FSSS

<...> The index of expected changes in short-term decreased by 4 pp in Q1 2016 in comparison with Q4 2015 and came to *. * of responds expect positive economic changes during next 12 months (in Q4 2015 – *%). Share of negative responses increased to *% (in Q4 2015 – *%). *% of respondents do not think the situation will change (in Q4 2015 - *%).

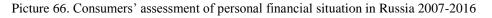
:...

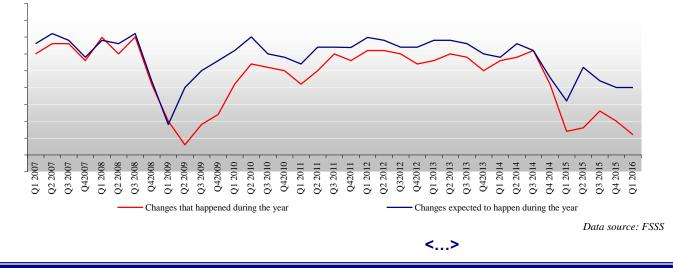


Picture 66. Consumers' assessment of economic situation in Russia in 2007-2016

Data source: FSSS

Index of actual changes in the economics of Russia decreased by * pp and came to (*%) against (*%) in Q4 2015. The share of respondents which positively appraise the changes decreased to *% (in Q4 2015 – *%). Furthermore, the share of negative assessments increased to *% vs. *% in Q4 2015. <...>





Research (full version) also includes the structure of consumer income and expenses, credit and monetary policy, results of the household panel following the results of the complete period, average ticket value analysis, consumer expectations and confidence indexes and etc.

INFO_ine

Section II. Key events for FMCG retail in Russia

On Prolongation of Counter-Sanctions Restricting Food Product Supplies from the EU, the USA and Some Other Countries

On June 30, 2016, Dmitry Medvedev signed the Decree No. 608 On the Implementation of the Presidential Decree On the Continuation of Certain Economic Measures for Security of the Russian Federation. That Decree amends the Government Decree No. 778 dd. August 7, 2014 On the Implementation of Presidential Decrees No. 650 dd. August 6, 2014, and No. 320 dd. June 24, 2015. The ban on import of certain agricultural products, raw materials and foods was extended from August 6, 2016 to and including December 31, 2017. The ban applies to such products, materials, and foods originating in the U.S., the EU, Canada, Australia, the Kingdom of Norway, Ukraine, the Republic of Albania, Montenegro, the Republic of Iceland and the Principality of Liechtenstein. The lists of goods and countries under these sanctions were not amended. Speaking at a Government meeting, Mr. Medvedev explained that the decision to extend the embargo for a year and a half was made to ensure the most favourable and predictable working conditions for domestic agricultural producers.

<...>

Mutual relations with Turkey

On June 27, 2016, President of Russia V. Putin received a letter of apology from President of Turkey Recep Erdogan, who also asked forgiveness from the family of the down pilot. Mr. Erdogan said Ankara had had no intention to jeopardize its relationships with Moscow. The letter also mentioned a judicial investigation concerning the Turkish citizen who had downed the Russian pilot. On June 30, 2016, V. Putin signed the <u>Decree on Amendments to the Presidential Decree No. 583 dd. November 28, 2015 On Measures for the National Security of the Russian Federation and the Protection of Russian Citizens Against Criminal and Other Illegal Actions as well as On Special Economic Measures Against the Turkish resorts and voided the ban on charter flights. "We are lifting the administrative restrictions. <...></u>

Roskachestvo activities



June 4, 2015, the first organizational meeting of the Autonomous Non-Commercial Organization Russian Quality System (Roskachestvo) (<u>www.rskrf.ru</u>) was held where Maksim Protasov was appointed as the Head of the Organization. He declared that first products having the Russian Quality Mark could appear in stores before the end of 2015. Let us remind that on April 30, 2015, the Government of the Russian Federation signed the **order on the establishment of the autonomus non-commercial organization ANO Russian Quality System**. The organization was established to ensure the quality of Russian commodities, increase their competitiveness and resolve import substitution tasks. <...>

IA INFOLine activities



From June 7 to June 12, 2016, Moscow hosted the largest industrial forum dedicated to retail sales and consumer markets, <u>the Russian Retail Week 2016</u>.

IA INFOLine was the general analytical partner. The business event was supported by the Russian Ministry of Industry and Trade; it was the assembly of the major retailers. The delegates of the forum were presented an extensive business program involving representatives of the industry - heads and key managers of federal and regional retail chains, small and medium businesses, kiosk keepers, professional associations, suppliers and their associations, heads of the Russian Government, representatives of federal Ministries and agencies, regional authorities controlling the consumer market(s). The tradeshow Retail's World showcased modern retail, its achievements and technologies. In addition, the Retail Week will see the Retail Awards ceremony. <...>

Section III. Events and plans of FMCG chains

Magnit, PC / Magnit, Magnit Semeiniy, Magnit Cosmetic

Magnit, PC / Magnit, Magnit Semeiniy, Magnit Cosmetic chains



Company's name: <u>Magnit, PC (Tander, CJSC/ Magnit, Magnit Semeiniy retail chains)</u> Address: 350072, g. Krasnodar, ul. Solnechnaya, 15 / 5 Phones: +7 861 2109810 Hot line: +7 880 02009002 Fax: +7 861 2109810. E-Mail: info@gw.tander.ru Web: www.magnitinfo.ru. Executive: Sergey Galitskiy, CEO, Hachatur Pombuhchan, chairman of board of directors;

Chain development

As of 01 June 2016 the total number of Magnit's stores came up to 12 787 (9 870 convenience stores, 227 Magnit hypermarkets, 167 Magnit Semeiniy supermarkets and 2 523 Magnit-Cosmetic). The chain's total selling space is 4 643.26 thousand sq. m. In 2015 the net increment of company's stores came to 2 378 stores (1 250 convenience stores, 29 Magnit hypermarkets, 58 Magnit Semeiniy, 1 041 Magnit Cosmetic). The selling space increased by 823.08 thousand sq. m. Magnit company forecast for 2015 was: to open 1350 convenience stores, 90 hypermarkets and Magnit Semeiniy stores, 950 drogerie stores. In January-May 2016 the net increment of company's stores came to 698 stores (276 convenience stores, 8 Magnit hypermarkets, 12 Magnit Semeiniy, 402 Magnit Cosmetic). The selling space increased by 229.54 thousand sq. m. In May 2016 the net increment of company's stores came to 210 stores (99 convenience stores, 6 Magnit Cosmetic, 105 Magnit Cosmetic). The selling space increased by 68.92 housand sq. m.

.....

<...>

Results and expectations

Magnit's key financial indicators (by formats), as of 9 months, Q4 and 2014-2015 and March and Q1 2015-2016 (managerial accounting) are presented in the table (negative results – in brackets).

Indicator	Format	2014	2015	01 2015	Q1 2016	Apr.15	Apr.16	Jan	Jan	May.15	May.16	Jan	Jan
				-	-	1	1	Apr.15	Apr.16	2	,	May.15	May.16
	Magnit		701.275	162.596	187.51	57.448	65.549	220.044			65.592	279.867	
	Hypermarket Magnit	139.655		38.731	39.473	13.454	13.462	52.185	52.935	13.879	12.993	66.064	65.928
	Magnit Semeiniy	25.534	44.825	9.602	13.515	3.499	4.697	13.101	18.213	3.68	4.617	16.781	22.829
Net revenue, bn RUB	Magnit-Cosmetic	19.757	40.122	7.303	13.937	2.48	4.448	9.783	18.386	2.683	4.544	12.466	22.929
	Retail revenue	762.721	947.8	218.756	255.303	76.882	88.157	295.114	342.592	80.064	87.746	375.178	430.337
	Wholesale sales	0.806	2.812	0.524	0.868	-	-	-	-	-	-	-	-
	Total revenue	763.527	950.613	219.28	256.171	-	-	-	-	-	-	-	-
	Magnit	28.17%	21.37%	29.02%	15.32%	25.78%	14.1%	28.16%	15%	26.39%	9.64%	27.78%	13.86%
	Hypermarket Magnit	31.53%	15.7%	30.89%	1.92%	21.26%	0.06%	28.27%	1.44%	18.71%	(6.38%)	26.13%	(0.2%)
	Magnit Semeiniy	139.12%	75.55%	115.6%	40.75%	95.39%	34.24%	109.8%	39.01%	94.87%	25.45%	106.34%	36.04%
Net revenue growth, %	Magnit-Cosmetic	66.4%	103.08%	87.83%	90.84%	112.74%	79.33%	93.58%	87.93%	108.98%	69.37%	96.69%	83.93%
	Retail revenue	31.61%	24.27%	33.4%	16.71%	28.73%	14.67%	31.94%	16.09%	28.73%	9.59%	31.24%	14.7%
	Wholesale sales	-	-	-	10.01%	-	-	-	-	-	-	-	-
	Total revenue	31.71%	24.5%	33.7%	16.82%	-	-	-	-	-	-	-	-
	Magnit	13.85%	7.29%	14.06%	2.67%	-	-	-	-	-	-	-	-
	Hypermarket Magnit	14.05%	1.51%	14.91%	(9.07%)	-	-	-	-	-	-	-	-
LfL (revenue), %	Magnit Semeiniy	18.97%	0.62%	17.29%	(4.76%)	-	-	-	-	-	-	-	-
	Magnit-Cosmetic	40.79%	19.61%	23.86%	8.66%	-	-	-	-	-	-	-	-
	Company in total	14.47%	6.21%	14.53%	0.44%	-	-	-	-	-	-	-	-
	Magnit	9.81%	8.14%	13.87%	0.32%	-	-	-	-	-	-	-	-
	Hypermarket Magnit	7.98%	5.53%	14.38%	(3.9%)	-	-	-	-	-	-	-	-
LfL (average ticket),%	Magnit Semeiniy	9.28%	4.33%	15.23%	(3.79%)	-	-	-	-	-	-	-	-
	Magnit-Cosmetic	3.76%	13.24%	9.97%	11.51%	-	-	-	-	-	-	-	-
	Company in total	9.58%	7.23%	13.97%	(1.01%)	-	-	-	-	-	-	-	-
	Magnit	3.68%	(0.79%)	0.17%	2.34%	-	-	-	-	-	-	-	-
	Hypermarket Magnit	5.63%	(3.8%)	0.47%	(5.32%)	-	-	-	-	-	-	-	-
LfL (traffic), %	Magnit Semeiniy	8.87%	(3.55%)	1.79%	(1.0%)	-	-	-	-	-	-	-	-
	Magnit-Cosmetic	35.69%	5.62%	12.63%	(2.56%)	-	-	-	-	-	-	-	-
	Company in total	4.47%	(0.96%)	0.49%	1.46%	-	-	-	-	-	-	-	-
Gross profit, bn RUB	Company in total	220.521	270.821	59.116	65.036	-	-	-	-	-	-	-	-
Gross margin, %	Company in total	28.88%	28.49%	27.02%	25.47%	-	-	-	-	-	-	-	-

Table 5. Magnit's key financial indicators (by formats) in 2014-2016



Indicator	Format	2014	2015	Q1 2015	Q1 2016	Apr.15	Apr.16	Jan Apr.15	Jan Apr.16	May.15	May.16	Jan May.15	Jan May.16
Net profit, bn RUB	Company in total	47.686	59.061	9.478	8.243	-	-	-	-	-	-	-	-
Net profit margin, %	Company in total	6.25%	6.21%	4.33%	3.23%	-	-	-	-	-	-	-	-
EbitDA, bn RUB	Company in total	85.91	103.973	20.395	19.789	-	-	-	-	-	-	-	-
EbitDA profitability, %	Company in total	11.25%	10.94%	9.32%	7.75%	-	-	-	-	-	-	-	-
											D		14

<...>

Data source: Magnit

Plan for hypermarket openings

In Q3 2016 a Magnit hypermarket is to be opened in Barnaul: Industrialniy district. <...>

Plan for supermarket openings

In Q3 2016 a Magnit Semeiniy supermarket is to be opened in the Kemerovo region at the following address: Novokuznetsk, Kirova str., 20. <...>

New hypermarkets openings

On 27 June 2016 was opened a hypermarket Magnit in Saratov at the following address: Tarkhova str., 48, Liga natsiy business center. The product mix includes about 12.7 thousand items, the food products share comes to about 75%. The selling floor is equipped with 17 POS-terminals. The retail facility is under lease.

New supermarkets¹³ openings

On 14 June 2016 was opened a supermarket Magnit Family in Yaroslavl region at the following address: Uglich, Rybinskoe highway, 20A, Chaika shopping center. The product mix includes about 8 thousand items, the food products share comes to about 86%. The selling floor is equipped with 9 POS-terminals. The retail facility is under lease. <...>

New hypermarkets¹⁴ closings

On 15 July 2016 was closed a hypermarket Magnit in Barnaul at the following address: Pavlovsky highway, 188, Arena shopping center.

Resignation and appointments

On July 5, 2016, Magnit PJSC stated it was finishing the process of structuring its sales management. Yuri Pavlovich Semyonov was appointed the Head of the Hypermarket Format. The Heads of all formats¹⁵ are now reporting to Deputy Director General Ilya Karimovich Sattarov. In late 2015, Magnit consolidated its format management.

Mr. Ilya Sattarov has been working at Magnit since 2010. Before coming to the retail sector, he had previously worked as a banker for 13 years; for three of those years, he was the Head of the Societe General Vostok Krasnodar branch. At Magnit, he first was the Asset Acquisition and Management Director; in 2011, he became the Transport, Logistics and HR Director. Ilya Sattarov has also been the Deputy Head of Tander JSC for the last five years. Besides, he was also a member of the Magnit PJSC Board but his membership became void two weeks ago. Ilya Sattarov owns 0.001862% of the company's stock.

Online

In July 2014 it became known that Magnit is working on its own online store. In Q3 2015 an online store was launched in the test mode on the basis of a hypermarket in Krasnodar Territory. About 100 employees of Magnit are trying to place orders. A decision as to the project's future will be made in mid-2016 at the earliest.

New formats

In April 2016, the company's CFO Khachatur Pombukhchan said that Magnit launched a pilot project for introduction of electronic price tags in its hypermarkets. A hypermarket in Novorossiysk and three hypermarkets Krasnodar are participating in this new technology's testing. Currently, Magnit is testing equipment by three manufacturers,



¹³ INFOLine IA considers Magnit Semeiniy closer to the supermarket format.

¹⁴ INFOLine IA considers Magnit Semeiniy closer to the supermarket format.

¹⁵ The Hypermarket Formal is headed by Yuri Pavlovich Semyonov; the Neighborhood Store Format is headed by Konstantin Valeryevich Ilyin; the Drogerie Format it headed by Sergey Vladimirovich Goncharov.

including South Korean Samsung, says Pombukhchan. The company is going to continue using the new technology in a trial mode for at least half a year longer. He did not disclose the scope of investments it takes to equip one outlet or the entire chain with electronic price tags. Magnit received the price tags for the pilot project free of charge, says Pombukhchan: the retailer can return the equipment after half a year, if it decides to reject it. <...>

Logistics: data

As of 31 March 2016, Magnit (Tander JSC) managed 34 distribution centres with aggregate floor space of 1350 ths sq m. The centralization level of supplying to convenience stores came to 90% in Q1 2016, and to hypermarkets – to 73%. In the long-term it is planned to bring it to 92% for convenience stores and to 80% for hypermarkets. The truck fleet, as of 31 March 2016, included 5861 vehicles.

Logistics: plans

By 2018, Magnit is planning to open 8 DCs in Russia. Project investments equal about RUR 16 billion. Warehouse Logistics Department Deputy Director for Development of Tander CJSC, Andrey Krivenko, said that there are a lot of potential regions for building DCs: "They include Kemerovo, Moscow, central Russia. Investment for each site is different, and it depends on many factors." <...>

Private label

PL sales share decreased to 10.98% from 11.2% in the middle of 2015 after its growth in the 1st half of 2015. Magnit's PL still includes 622 commodity items, 84.53% of them are food products. <...>

Co-operation with consumers

In May 2016, it became known that some 2000 self-service checkouts will be installed in most of Magnit hypermarkets over two years. The checkouts will be installed in specially allocated self-service areas. The project contractor is NCR. The project utilizes NCR Fastlane SelfServ Checkouts using appropriate software, fiscal printers by Shtrih, a NCR partner, as well as integration support by New Vision.

Co-operation with suppliers

In July 2016, KORUS Consulting CIS and Tander JSC started the implement of the Russia's largest B2B Electronic Data Interchange (EDI) project. The goal of the project is to reduce non-productive losses in the retail chain by rapid exchange of documents accompanying the dispatch and acceptance of goods as well as by excluding the risks arising from order errors, misgrading and other problems related to manual data input at retail outlets, warehouses and carriers. The project is scheduled for completion in the 3rd quarter of 2016; within its framework, all the Magnit neighborhood stores in all the regions of Russia should be connected to the electronic supplier-to-store document exchange. <...>

Corporate events

On May 13, 2016, Magnit PJSC fulfilled its obligations to pay the 2nd coupon on bonds series 02 and 03, spending 301,650,000 RUR / 301,650,000 RUR, respectively, effectively redeeming the nominal value of bonds. On May 16, 2016, bonds series 02 and 03 were excluded from the Third Level of securities lists allowed for trading at FB MMVB ZAO due to early redemption thereof.

June 16, 2016, Magnit PJSC held a Board of Directors meeting.

1. Khachatur Eduardovich Pombukhchan was appointed the Chairman of the Magnit PJSC Board of Directors.

2. Aslan Yurievich Shkhachemukov was appointed the Deputy Chairman of the Magnit PJSC Board of Directors.

3. Vladimir Yevgenyevich Gordeychuk was appointed the Secretary of the Magnit PJSC Board of Directors.

4. A three-person Magnit PJSC Board of Directors Audit Committee was formed and now consists of Aleksandr Vitalyevich Aleksandrov, Aleksandr Leonidovich Zayonts, Aleksey Aleksandrovich Pshenichny.

5. Aleksandr Leonidovich Zayonts was appointed the Chairman of the Magnit PJSC Board of Directors Audit Committee.

6. A three-person Magnit PJSC Board of Directors HR and Remuneration Committee was formed and now consists of Aleksandr Vitalyevich Aleksandrov, Aleksandr Leonidovich Zayonts, Aleksey Aleksandrovich Pshenichny.



7. Aleksey Aleksandrovich Pshenichny was appointed the Chairman of the Magnit PJSC Board of Directors HR and Remuneration Committee.

8. Decisions made are as follows:

8.1. A 4-person collective executive body (the Board) of Magnit PJSC was established, consiting of Aleksandr Pavlovich Barsukov, Sergey Nikolayevich Galitsky, Marina Alekseyevna Ivanova, Aleksandr Mikhailovich Kazakov.

8.2. Aleksandr Pavlovich Barsukov was appointed the Deputy Chairman of the Magnit PJSC Board.

8.3. It was decided to conclude employment contracts with the Board members. It was further decided to approve the Terms and Conditions of such employment contracts.

9. It was decided to approve the Program for Issuance of Bonds Series 002P, under an open subscription for up to 50 billion RUB (or a non-RUB equivalent thereof) with a maximum 1820-day maturity (starting from the day of placement).

10. It was decided to approve the Prospectus of Program-valuable Bonds Series 002P, under an open subscription for up to 50 billion RUB (or a non-RUB equivalent thereof) with a maximum 1820-day maturity (starting from the day of issue).

11. It was decided to endorse the conclusion of an Supplementary Agreement to the Rent Agreement No. $\Gamma K/3053/12$ dd. 05/21/2012 between Magnit PJSC and Tander JSC, which Agreement contains the following essential terms and conditions:

1. Section 1.1, paragraph 2 of the Agreement shall be re-formulated as follows: "Commercial, non-residential premises with a total area of 624.3 sq.m, rooms 8 to 21, 5 to 7 on the floor plan, located in the basement and on the ground floor, Building A at 429 Mira Str., Stavropol, the Stavropol Krai, Russia.

2. Section 5.1. of the Agreement shall be re-formulated as follows: "The Lessor undertakes to pay to the Lessor within the terms prescribed by this Agreement an amount of 442 RUB per month, including VAT";

3. In accordance with Article 425 Paragraph 2 of the Civil Code of the Russian Federation, the Terms and Conditions specified above in Sections 1 and 2 shall be applicable to the Parties of the Agreement from the date specified in the Supplementary Agreement.

<...>

Research (full version) contains the description of 8 largest FMCG chains in Russia:

X5 Retail Group N.V. (Pyaterochka, Perekrestok, Karusel and Perekrestokexpress); Magnit, PJSC (Magnit, Magnit Semeiny, Magnit-Cosmetic, Rouge retail chains); Auchan Groupe (Auchan, Auchan-City, Nasha Raduga, real,- and Atac retail chains); Metro Group (METRO, METRO Punct and real- retail chains); GC DIXY JSC (Dixy trading chain, Megamart, Minimart, Viktoria-kvartal, Deshevo, Semeynaya Kopilka, Viktoria, Kesh); O'KEY, LTD. (O'KEY, O'KEY-Express retail chain); Lenta, LTD. (Lenta retail chain); Sedmoi Kontinent, JSC (Sedmoi Kontinent, Nash)

The description of each chan includes news according to the sections:

- Chain development (operational results, plans of further development);
- Performance and expectations (key financial idicators and plans);
- Investment projects;
- Private label (key private label of the chain, their development and plans to the future expansion);
- Resignations and appointments;
- M&A;
- New formats (introduce and/or plans on introduce new formats to the market);
- Logistics (opening new distribution centers, the level of supply centralisation, etc.);
- Store openings (during the last month);
- Store closures (during the last month);
- Co-operation with consumers (actions, loyalty programs, etc.);
- Co-operation with suppliers (working conditions with suppliers, new partners, etc.);
- Corporate events (other news by the chain (judicial proceedings, labor relations, etc.).

About INFOLine IA products

Currently the most topical issue for the companies is monitoring and analysis of industry and general business events in Russia and the world. It is impossible to solve this problem without a professional and highly efficient information department. INFOLine IA is exactly such department. It will work for the benefit of your business. All your colleague and employees are welcome to make use of our

services. INFOLine IA is an independent company. It has been working on the industry research market of Russia since 2001. The retail industry study conducted by INFOLine during 2005-2014 is the best on the market. This was acknowledged by many of our customers and partners.



There is a range of information products especially prepared for FMCG retail companies:

Russian consumer market and FMCG retail chains rating,

Industry review

It contains structured information regarding the development of retail chains, commissioning of new stores, new formats, M&A transactions, corporate events, logistics, operational results and expectations, investment plans and interaction with suppliers regarding the leading FMCG chains. The review also contains: macroeconomic figures, statistic data and analytical information regarding the development of retail and chains in Russia during the month under report.

Russian consumer market and FMCG retail chains rating contains:

TOP 130 FMCG chains performance

- Rating of FMCG chains by number of stores
- Rating of FMCG chains by selling space
- Rating of FMCG chains by net sales

Section I. Development of retailing in Russia

- Macroeconomic retail indicators
- Government regulation of retailing
- Structure of retail turnover by the category of product
- Structure of retail turnover by the category of retailer
- Regional structure of retail sales
- Inflation and the food market
- Consumer incomes and expenses
- Consumer expectations and confidence index
- Section II. Key events for FMCG retail in Russia
 - Important events for FMCG retailers
 - Activities of INFOLine IA specialists
 - Case -The effects of price increases on consumer behavior

Section III. Key events and plans of major FMCG retailers

Supplement 1. Structure of retail turnover by subjects of Russia in 2003-2014



IN FORMATE Power Point rub./mes.	From 20 000
Price when subscribing for a year, rub.	Spacial offer!
Method:	Elictronic
Thhe number of pages:	From 150
Publication date:	monthly

Complete research reports on retail

Title	Contents	Publication date	Price, roubles
HIT of SALES! Analytical Database of 700 FMCG retail chains of the RF	It contains the following sections: Conditions of the FMCG retail market in Russia; Business reference data on TOP 50 retailers; Data base of 700 chains and 530 DCs that includes the following entries: the Retail chain's operator, Brands, Contacts, Management (CEO, procurement director, financial director, IT director), total number of stores, total selling space, revenue, presence in regions, number of distribution centres	Q2 2016	50 000 70 000 roubles
FMCG Hypermarkets in Russia, Results of 2014 and Forecast for 2017	The standard version of the industry review presents analysis of FMCG and Non-Food retail market (macroeconomic indicators, structure and dynamics of retail turnover, number, selling space, net sales of stores by sales channels); TOP-50 ratings and business reports on 30 largest retailers developing hypermarkets; history and key features of hypermarket format; forecast for hypermarkets for 2015-2017. Extended version of the industry review contains also analysis of hypermarket segment in 30 largest regions by food retail turnover by 7 federal districts of Russia (exc. Crimean) and data on 1000 operating hypermarkets.	December 2015	40 000/70 000 roubles
NEW! DIY Market, Results of 2015 and Forecast for 2017	Rating of the largest retail and wholesale-retail DIY chains by their financial efficiency (gross margin and net profit margin) and the average purchase size; by selling/gross floorspace, number of stores, revenue per one square meter of selling/gross floorspace Development of online retailing on the DIY market; regional development of the largest DIY operators; business reference data on TOP 50 DIY operators; prospects for development of the largest players on the DIY market; <i>MEW! Description of TOP 50 players on the DIY market; debt load; development strategy; preferences of DIY consumers in Russia; description of the largest players among</i>	May 2015/refresh Q2 2016	From 30 000 roubles

+7 812 3226848 +7 495 7727640



Title Contents		Publication date	Price, roubles
	"specialized chains".		
NEW! Analytical Database of DIY chains	Database contains operational and financial indicators, contact information on TOP management of 300 DIY chains of Russia: legal name; chain's brand; chain's management NEW! <i>Development director, marketing director</i> ; Factual address; phone; fax; e-mail; Website; developed formats; total number of stores as of 01 January 2015; selling/gross floor space; revenue (excluding VAT) in 2011-2013, billion roubles; regional presence; number of DCs as of 01.01.2015.	June 2015/refresh Q2 2016	From 22 500 roubles

Periodical information products on food industry, food market, retail etc.

Title	Description of the product	Periodicity	Price in roubles per month
Macroeconomics of Russia and Condition of Processing Industry	Monthly macroeconomic survey of the situation in various branches of RF industry	Once per month	5 000
News of Retail in RF	Latest and periodia	Daily	5 000
News of Logistics and Warehousing	- Latest and periodic - information about RF	Once per week	5 000
News of Food Industry and Food Market (more than 15 segments of food industry!)	industry of your interest	Twice per week	6 000
News of Advertising and Marketing	-	Once per week	4 000
Bank of Innovations on Food Market	Monthly review of new products on the food market of the RF and abroad	Once per month	12 500

Please, take note! The above-mentioned selection of our products is not complete.



Besides the completed pilot products INFOLine IA offers its customers a package of individual information services for solution of specific problems that might arise in the process of the company's operation. These are custom-made research reports, compilation of data bases, product mix and prices monitoring, special monitoring on our customer's request etc.

We are always glad to be of assistance to you! To obtain demo-versions and presentations of Reports or if you have any questions do not hesitate to contact our manager , +7 (812) 322 68 48, +7 (495) 772 76 40 or email: retail@infoline.spb.ru

D.........